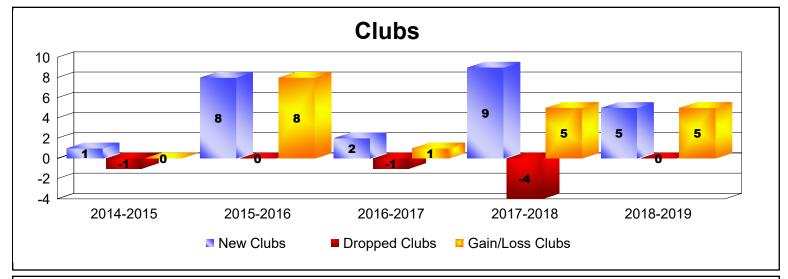
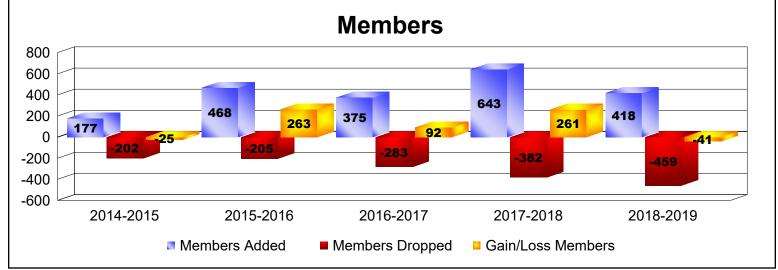
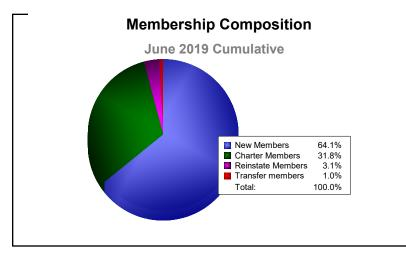
District H 2

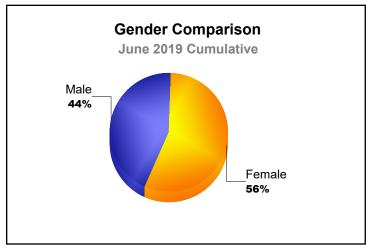
As of June 2019 Cumulative

Year	New Clubs	Dropped Clubs	Gain/ Loss Clubs	New Members	Charter Members	Reinstate Members	Transfer Members	Total Member Added	Total Members Dropped	Gain/ Loss Members
2014-2015	1	-1	0	128	26	20	3	177	-202	-25
2015-2016	8	0	8	242	209	17	0	468	-205	263
2016-2017	2	-1	1	312	42	11	10	375	-283	92
2017-2018	9	-4	5	392	233	15	3	643	-382	261
2018-2019	5	0	5	268	133	13	4	418	-459	-41
Average	5	-1	4	268	129	15	4	416	-306	110









MBR0065 Page 1 of 1 10/23/2019 1:29:24PM